

Cree[®] XLamp[®] XH-B LED



PRODUCT DESCRIPTION

Unlike common plastic packages, XLamp XH LEDs use a ceramic package to deliver the unique combination of high performance and reliability not available elsewhere in mid-power LEDs. The ceramic-based XH LEDs are designed to deliver the long L70 lifetimes of Cree's other high-power LEDs, such as XP or XT LEDs, as well as industry-leading LED efficacy levels.

Optimized for fluorescent replacement lighting applications, such as troffers and panel lights, where high efficacy, long lifetime and smooth appearance are critical, the XH LEDs allow lighting manufacturers to offer products that meet the lifetime expectations of LED technology.

FEATURES

	•	Package	size:	3.0	Χ	3.0	mm
--	---	---------	-------	-----	---	-----	----

- Available in white, 70-minimum CRI cool white, 80-minimum CRI white and 85- and
 90-minimum CRI warm white
- 175 mA maximum drive current
- Viewing angle: 130°
- Reflow solderable JEDEC J-STD-020C compatible
- Unlimited floor life at
 ≤ 30 °C/85% RH
- RoHS-compliant
- UL-recognized component (E349212)



TABLE OF CONTENTS

Characteristics2
Flux Characteristics3
Relative Spectral Power
Distribution4
Relative Flux vs. Junction
Temperature 4
Electrical Characteristics5
Relative Flux vs. Current5
Typical Spatial Distribution6
Thermal Design6
Reflow Soldering Characteristics . 7
Notes8
Mechanical Dimensions9
Tape and Reel10
Packaging11



CHARACTERISTICS

Characteristics	Unit	Minimum	Typical	Maximum
Thermal resistance, junction to solder point	°C/W		45	
Viewing angle (FWHM)	degrees		130	
Temperature coefficient of voltage	mV/°C		-2	
ESD withstand voltage (HBM per Mil-Std-883D)	V			8000
DC forward current	mA			175
Reverse voltage	V			-5
Forward voltage (@ 65 mA, 25 °C)	V		3.1	3.6
LED junction temperature	°C			150



FLUX CHARACTERISTICS $(T_1 = 25 \text{ °C})$

The following table provides several base order codes for XLamp XH-B LEDs. It is important to note that the base order codes listed here are a subset of the total available order codes for the product family. For more order codes, as well as a complete description of the order-code nomenclature, please consult the XLamp XH Family Binning and Labeling document.

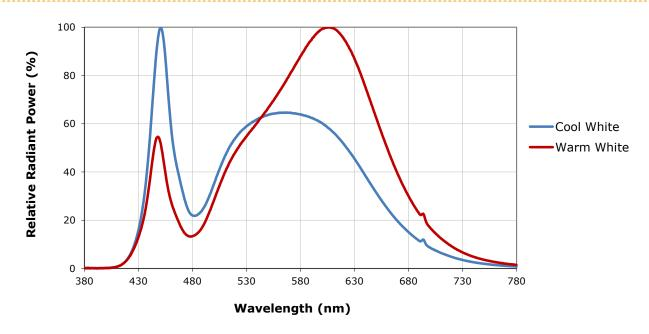
Color	CCT Range		Base Order Codes Minimum Luminous Flux @ 65 mA		Calculated Minimum Luminous Flux (lm)*	Order Code	
	Min.	Max.	Group	Flux (lm)	125 mA		
Cool White	5000 K	8300 K	J3	26.8	59	XHBAWT-00-0000-00000LX51	
Neutral White	3700 K	5000 K	J2	23.5	51	XHBAWT-00-0000-00000LWE5	
Warm White	2600 K	3700 K	J2	23.5	51	XHBAWT-00-0000-00000LWE7	
	5000 K	8300 K	J3	26.8	59	XHBAWT-00-0000-00000BX51	
70-CRI White	3700 K	5000 K	J2	23.5	51	XHBAWT-00-0000-00000BWE5	
	2600 K	3700 K	J2	23.5	51	XHBAWT-00-0000-00000BWE7	
	5000 K	8300 K	J3	26.8	59	XHBAWT-00-0000-00000HX51	
80-CRI White	3700 K	5000 K	J2	23.5	51	XHBAWT-00-0000-00000HWE5	
	2600 K	3700 K	J2	23.5	51	XHBAWT-00-0000-00000HWE7	
85-CRI White	2600 K	3200 K	НО	18.1	40	XHBAWT-00-0000-00000PVE7	
90-CRI White	2600 K	3200 K	H0	18.1	40	XHBAWT-00-0000-00000UVE7	

Notes:

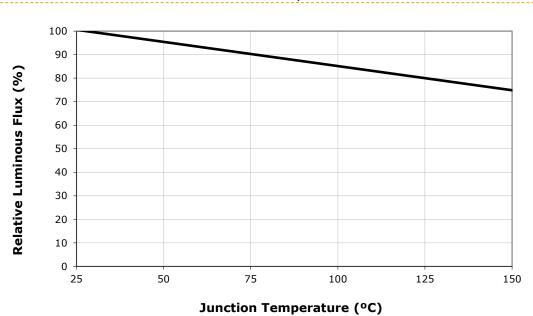
- Cree maintains a tolerance of $\pm 7\%$ on flux and power measurements, ± 0.005 on chromaticity (CCx, CCy) measurements and ± 2 on CRI measurements.
- Typical CRI for Neutral White, 3700 K 5000 K CCT is 75.
- Typical CRI for Warm White, 2600 K 3700 K CCT is 80.
- Minimum CRI for 70-CRI Minimum Cool White is 70.
- Minimum CRI for 80-CRI Minimum White is 80.
- Minimum CRI for 85-CRI Minimum White is 85.
- Minimum CRI for 90-CRI Minimum White is 90.
- * Calculated flux values at 125 mA are for reference only.



RELATIVE SPECTRAL POWER DISTRIBUTION

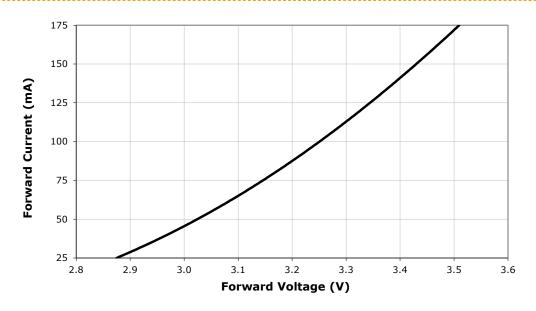


RELATIVE FLUX VS. JUNCTION TEMPERATURE ($I_F = 65 \text{ mA}$)

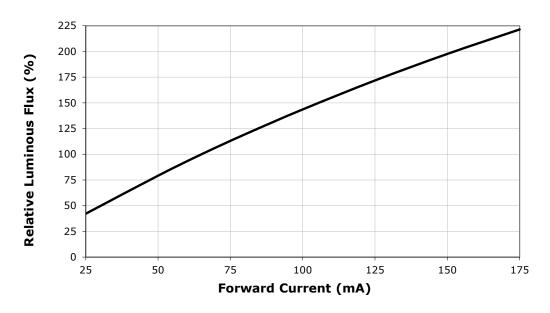




ELECTRICAL CHARACTERISTICS (T₁ = 25 °C)

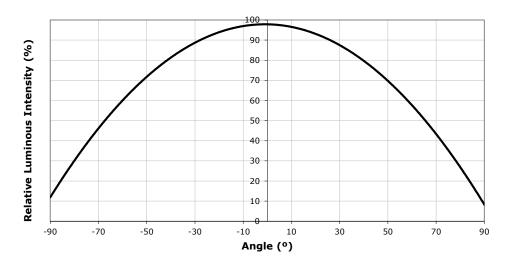


RELATIVE FLUX VS. CURRENT $(T_1 = 25 \text{ °C})$



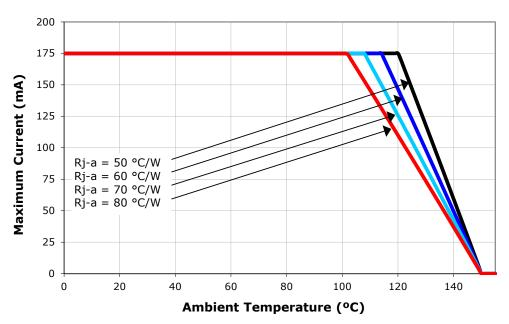


TYPICAL SPATIAL DISTRIBUTION



THERMAL DESIGN

The maximum forward current is determined by the thermal resistance between the LED junction and ambient. It is crucial for the end product to be designed in a manner that minimizes the thermal resistance from the solder point to ambient in order to optimize lamp life and optical characteristics.

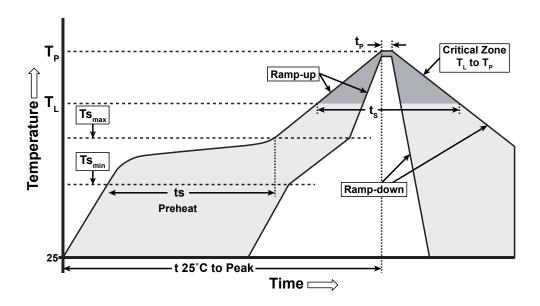




REFLOW SOLDERING CHARACTERISTICS

In testing, Cree has found XLamp XH-B LEDs to be compatible with JEDEC J-STD-020C, using the parameters listed below. As a general guideline, Cree recommends that users follow the recommended soldering profile provided by the manufacturer of solder paste used.

Note that this general guideline may not apply to all PCB designs and configurations of reflow soldering equipment.



Profile Feature	Lead-Based Solder	Lead-Free Solder	
Average Ramp-Up Rate (Ts _{max} to Tp)	3 °C/second max.	3 °C/second max.	
Preheat: Temperature Min (Ts _{min})	100 °C	150 °C	
Preheat: Temperature Max (Ts _{max})	150 °C	200 °C	
Preheat: Time (ts _{min} to ts _{max})	60-120 seconds	60-180 seconds	
Time Maintained Above: Temperature (T_L)	183 °C	217 °C	
Time Maintained Above: Time (t_L)	60-150 seconds	60-150 seconds	
Peak/Classification Temperature (Tp)	215 °C	260 °C	
Time Within 5 °C of Actual Peak Temperature (tp)	10-30 seconds	20-40 seconds	
Ramp-Down Rate	6 °C/second max.	6 °C/second max.	
Time 25 °C to Peak Temperature	6 minutes max.	8 minutes max.	

Note: All temperatures refer to topside of the package, measured on the package body surface.



NOTES

Lumen Maintenance Projections

Cree now uses standardized IES LM-80-08 and TM-21-11 methods for collecting long-term data and extrapolating LED lumen maintenance. For information on the specific LM-80 data sets available for this LED, refer to the public LM-80 results document at www.cree.com/xlamp_app_notes/LM80_results.

Please read the XLamp Long-Term Lumen Maintenance application note at www.cree.com/xlamp_app_notes/lumen_maintenance for more details on Cree's lumen maintenance testing and forecasting. Please read the XLamp Thermal Management application note at www.cree.com/xlamp_app_notes/thermal_management for details on how thermal design, ambient temperature, and drive current affect the LED junction temperature.

Moisture Sensitivity

In testing, Cree has found XLamp XH-B LEDs to have unlimited floor life in conditions ≤30 °C/85% relative humidity (RH). Moisture testing included a 168-hour soak at 85 °C/85% RH followed by 3 reflow cycles, with visual and electrical inspections at each stage.

Cree recommends keeping XLamp LEDs in their sealed moisture-barrier packaging until immediately prior to use. Cree also recommends returning any unused LEDs to the resealable moisture-barrier bag and closing the bag immediately after use.

RoHS Compliance

The levels of RoHS restricted materials in this product are below the maximum concentration values (also referred to as the threshold limits) permitted for such substances, or are used in an exempted application, in accordance with EU Directive 2011/65/EC (RoHS2), as implemented January 2, 2013. RoHS Declarations for this product can be obtained from your Cree representative or from the Product Documentation sections of www.cree.com.

UL Recognized Component

Level 4 enclosure consideration. The LED package or a portion thereof has been investigated as a fire and electrical enclosure per ANSI/UL 8750.

Vision Advisory Claim

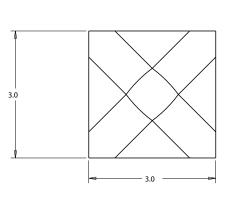
WARNING: Do not look at exposed lamp in operation. Eye injury can result. See the LED Eye Safety application note at www.cree.com/xlamp_app_notes/led_eye_safety.



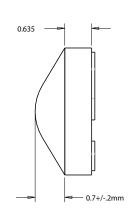
MECHANICAL DIMENSIONS

All dimensions in mm.

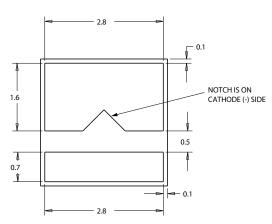
Measurement tolerances unless indicated otherwise: .xx = .25 mm, .xxx = .125 mm



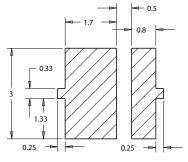




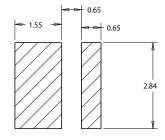
Side View



Bottom View



RECOMMENDED PC BOARD SOLDER PAD



RECOMMENDED STENCIL PAD



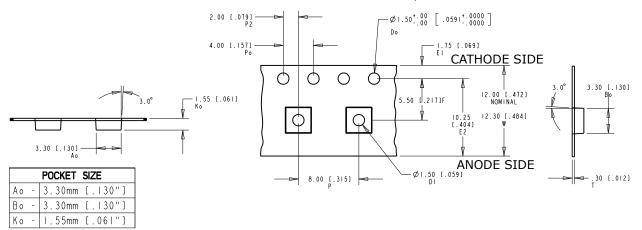
TAPE AND REEL

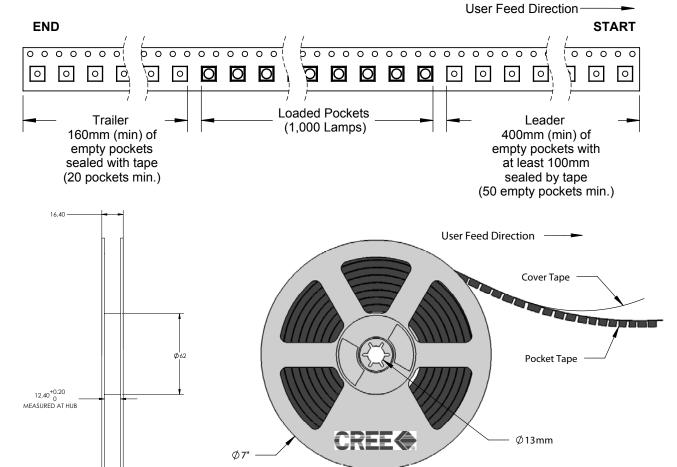
All Cree carrier tapes conform to EIA-481D, Automated Component Handling Systems Standard.

All dimensions in mm.

 $12.40^{+3.20}_{0}$ Measured at inside edge

Measurement tolerances unless indicated otherwise: .xx = .25 mm, .xxx = .125 mm







PACKAGING

The diagrams below show the packaging and labels Cree uses to ship XLamp XH-B LEDs. XLamp XH-B LEDs are shipped in tape loaded on a reel. Each box contains only one reel in a moisture barrier bag.

Unpackaged Reel

Label with Cree Bin Code, Qty, Reel ID

Label with Cree Order Code, Qty, Reel ID, PO # Label with Cree Bin Code, Qty, Reel ID

